## **SUBJECT CODE: CS 6620**

# SUBJECT: ADVANCED COMPUTER GRAPHICS II

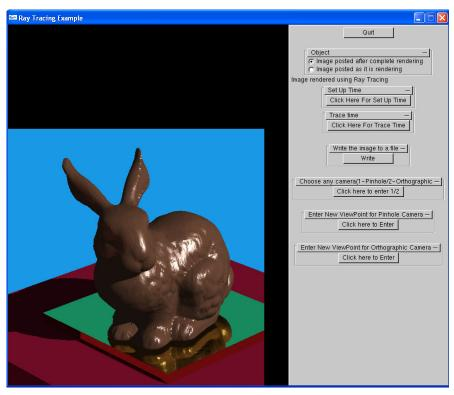
LEENA KORA

EMAIL:leenak@cs.utah.edu

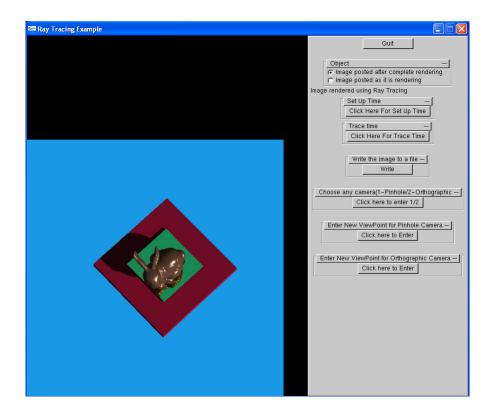
**Unid:** u0527667

PROGRAM 6

PART 1(Required Image1)



PART 1(Required Image2)

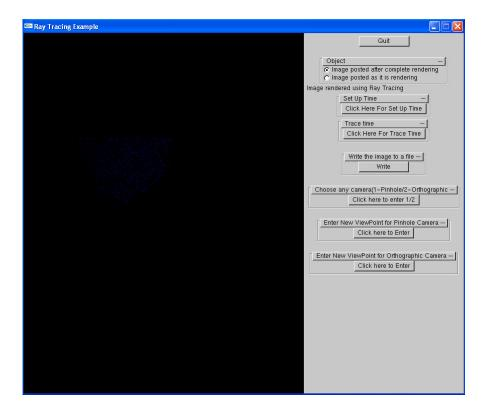


### PART 2

Link to my code: http://www.cs.utah.edu/~leenak/Code6.txt

# PART 3(Creative Image)

- I decided to use .mpm files linked on the web page for my creative image.
- I used the mpm reader provided on the web page.
- I didnot have the exact camera information for the below image, so I tried with some convinient camera position.



## PART 4(Description of my design choices)

- For this assignment, I just created three more classes such as cell, grid group and bounding box.
- I modified my heightfield class to get the grid group class and I spent 15 hours debugging it.
- I created cell class to create and maintain cells.
- Then I created bounding box class to get bounds of the objects.