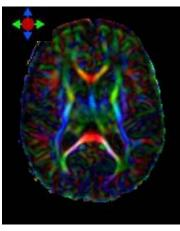
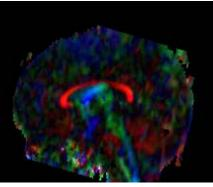
Pediatric Development Study

Data set : Diffusion tensor images (DTI) Total 45 subjects -Children from zero month To 18 years old at every year Zero month

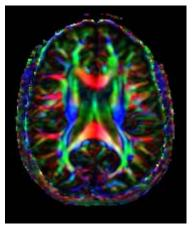


Axial view

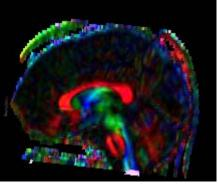


Sagittal view

10 years old



Axial view

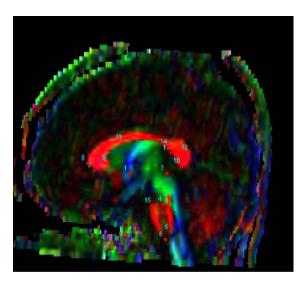


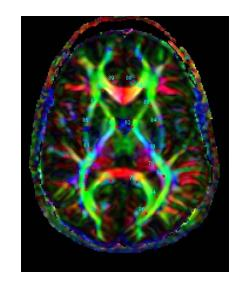
Sagittal view

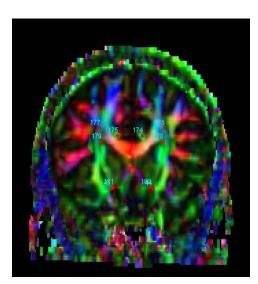
Landmark placement

• Total 237 landmarks are placed on sagittal, axial, and coronal planes.

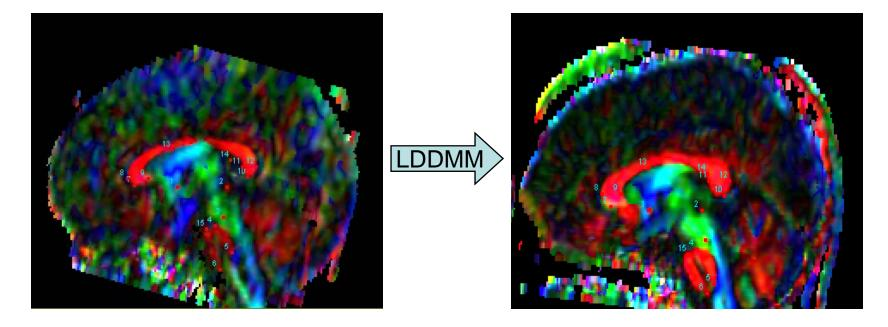
Examples

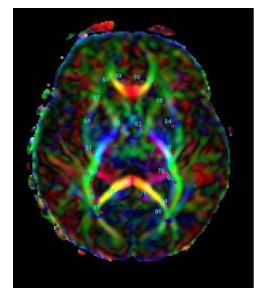


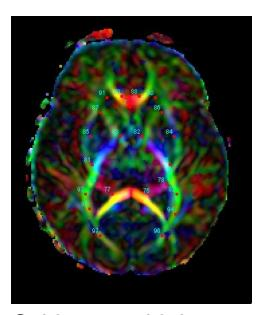




Landmark matching – landmark based Large Dimensional Diffeomorphic Matching(LDDMM)

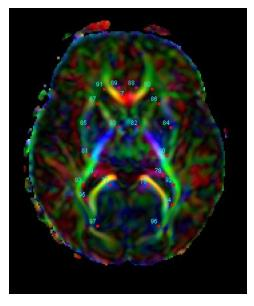






Subject- at birth

0



Deformed subject With template lmks

Template – 18 yrs

Subject – at birth (with template landmarks, ie-#76, 77 are misplaced)

Growth movie

